


View

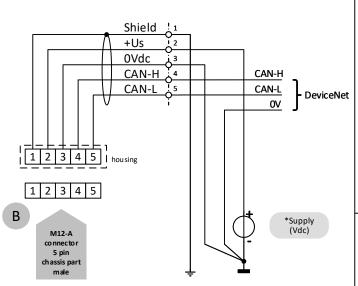
Doc.nr.: 9.16.255A

Date : 22-06-2021

## **DeviceNet** ™

ES-FLOW 1xxC Hook-up diagram





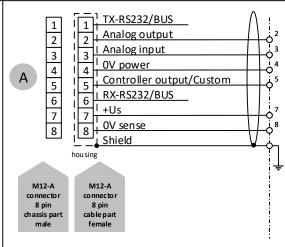
View

## POWER SUPPLY WARNING

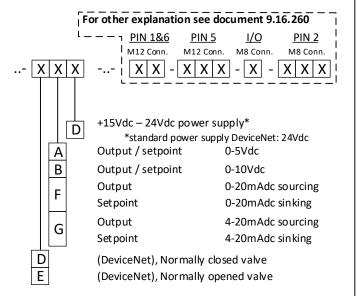


View

Do not power the instrument simultaneously from two different power sources (e.g. bus connection and Plug-in Power Supply). Doing so will damage the printed circuit board irreparably.



## Model key explanation



Note:

Powering a single instrument is possible by the M12 connector. Please consult 9.16.254 for a connection diagram.

Note

When using a field bus or RS-232, it is not possible to operate the instrument by using the setpoint signal of the analog M12 connector without changing the value of parameter "control mode".

See instrument manual for more details.

Do not connect an external valve to instruments, set as meter.

